

Vishay Semiconductors

Fast Switching Diode

Features

- Silicon Epitaxial Planar Diodes
- Electrical data identical with the devices 1N4148 and 1N4448 respectively

Applications

Extreme fast switches

Mechanical Data

Case: MiniMELF Glass Case (SOD-80C)

Weight: approx. 30.8 mg

Cathode Band Color:

Packaging Codes/Options:

GS18 / 10 k per 13" reel (8 mm tape), 10 k/box GS08 / 3 k per 7" reel (8 mm tape), 15 k/box



Parts Table

Part	Type differentiation	Ordering code	Remarks
LL4148	V_{RRM} = 100 V, V_{F} @ I_{F} 50 mA < 1 V, Single Diodes	LL4148-GS18 or LL4148-GS08	Tape and Reel
LL4448	V_{RRM} = 100 V, V_{F} @ I_{F} 100 mA < 1 V, Single Diodes	LL4448-GS18 or LL4448-GS08	Tape and Reel

Absolute Maximum Ratings

T_{amb} = 25 °C, unless otherwise specified

Parameter	Test condition	Symbol	Value	Unit
Repetitive peak reverse voltage		V _{RRM}	100	V
Reverse voltage		V _R	75	V
Peak forward surge current	t _p = 1 μs	I _{FSM}	2	A
Repetitive peak forward current		I _{FRM}	500	mA
Forward current		I _F	300	mA
Average forward current	V _R = 0	I _{FAV}	150	mA
Power dissipation		P _V	500	mW

Thermal Characteristics

T_{amb} = 25 °C, unless otherwise specified

amb — o, emercial promote				
Parameter	Test condition	Symbol	Value	Unit
Junction ambient	on PC board 50 mm x 50 mm x 1.6 mm	R_{thJA}	500	K/W
Junction temperature		T _j	175	°C
Storage temperature range		T _{stg}	- 65 to + 175	°C

Document Number 85557 www.vishay.com

Rev. 1.6, 10-Nov-03

Vishay Semiconductors



Electrical Characteristics

 T_{amb} = 25 °C, unless otherwise specified

Parameter	Test condition	Part	Symbol	Min	Тур.	Max	Unit
Forward voltage	I _F = 5 mA	LL4448	V_{F}	0.62		0.72	V
	I _F = 50 mA	LL4148	V_{F}		0.86	1	V
	I _F = 100 mA	LL4448	V_{F}		0.93	1	V
Reverse current	V _R = 20 V		I _R			25	nA
	V _R = 20 V, T _j = 150 °C		I _R			50	μΑ
	V _R = 75 V		I _R			5	μΑ
Breakdown voltage	$I_R = 100 \mu A, t_p/T = 0.01,$ $t_p = 0.3 \text{ ms}$		V _(BR)	100			V
Diode capacitance	$V_R = 0$, $f = 1MHz$, $V_{HF} = 50 \text{ mV}$		C _D			4	pF
Rectification efficiency	V _{HF} = 2 V, f = 100 MHz		η_r	45			%
Reverse recovery time	$I_F = I_R = 10 \text{ mA},$ $i_R = 1 \text{ mA}$		t _{rr}			8	ns
	$I_F = 10 \text{ mA}, V_R = 6 \text{ V},$ $I_R = 0.1 \text{ x } I_R, R_L = 100 \Omega$		t _{rr}			4	ns

Typical Characteristics ($T_{amb} = 25$ °C unless otherwise specified)

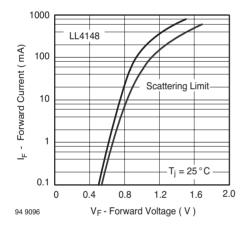


Figure 1. Forward Current vs. Forward Voltage

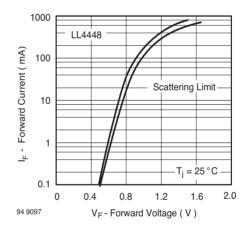


Figure 2. Forward Current vs. Forward Voltage



Vishay Semiconductors

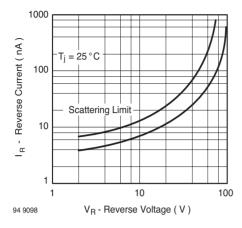


Figure 3. Reverse Current vs. Reverse Voltage

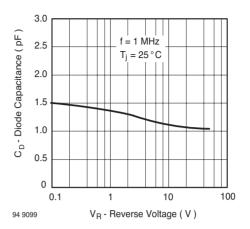


Figure 4. Diode Capacitance vs. Reverse Voltage

Package Dimensions in mm (Inches)



Glass case Mini Melf / SOD 80 JEDEC DO 213 AA 3.3 (0.129) 3.7 (0.144) 3.7 (0.144)

Cathode indification

96 12070

LL4148.LL4448

Vishay Semiconductors



Ozone Depleting Substances Policy Statement

It is the policy of Vishay Semiconductor GmbH to

- 1. Meet all present and future national and international statutory requirements.
- 2. Regularly and continuously improve the performance of our products, processes, distribution and operatingsystems with respect to their impact on the health and safety of our employees and the public, as well as their impact on the environment.

It is particular concern to control or eliminate releases of those substances into the atmosphere which are known as ozone depleting substances (ODSs).

The Montreal Protocol (1987) and its London Amendments (1990) intend to severely restrict the use of ODSs and forbid their use within the next ten years. Various national and international initiatives are pressing for an earlier ban on these substances.

Vishay Semiconductor GmbH has been able to use its policy of continuous improvements to eliminate the use of ODSs listed in the following documents.

- 1. Annex A, B and list of transitional substances of the Montreal Protocol and the London Amendments respectively
- 2. Class I and II ozone depleting substances in the Clean Air Act Amendments of 1990 by the Environmental Protection Agency (EPA) in the USA
- 3. Council Decision 88/540/EEC and 91/690/EEC Annex A, B and C (transitional substances) respectively.

Vishay Semiconductor GmbH can certify that our semiconductors are not manufactured with ozone depleting substances and do not contain such substances.

We reserve the right to make changes to improve technical design and may do so without further notice.

Parameters can vary in different applications. All operating parameters must be validated for each customer application by the customer. Should the buyer use Vishay Semiconductors products for any unintended or unauthorized application, the buyer shall indemnify Vishay Semiconductors against all claims, costs, damages, and expenses, arising out of, directly or indirectly, any claim of personal damage, injury or death associated with such unintended or unauthorized use.

> Vishay Semiconductor GmbH, P.O.B. 3535, D-74025 Heilbronn, Germany Telephone: 49 (0)7131 67 2831, Fax number: 49 (0)7131 67 2423

Document Number 85557 www.vishay.com Rev. 1.6, 10-Nov-03